


## ET1185A

BMW (E39) REAR SUSPENSION DIFFERENTIAL BUSH EXTRACTOR/ INSTALLER



BMW (E38/E39) Front Differential Bush Removal:




BMW (E38/E39) Front Differential Bush Installation: Step 1: Preparation for Installing The Front Bush



NOTE: The fillister on the bushes and the sign on the accessories No. 9. must be in the same line, and then moved into the accessories No. 9.


**Step 2: Front Differential Bush Installation** 






Note: The Sign On The Accessories No.9 Must Be Parallel With The Suspension.

Rear Differential Bush Removal:



## **Rear Differential Bush Installation:**



- Application: BMW (E39).
  - The accessories used on the rear differential bushes also apply to BMW (E38).